
## SNAPSHOT OF DAIRY IN THE MURRAY-DARLING BASIN FY2020-21<sup>5</sup>



milk processing companies operating in the Basin.



1023

dairy farms across four states

78% of which are in Victoria

**22**%

split between South Australia, New South Wales and Queensland.

The highest number of farms relying on irrigation are in the Southern Basin region, which includes Southern NSW, Northern Victoria and South Australia.

Very few Queensland dairy farms rely on irrigation.

Anecdotally, water entitlements make up approximately

of capital assets for dairy farm businesses in the Basin.



8451

**Total employment** 

2067 Direct on-farm employment

6384

Flow-on employment

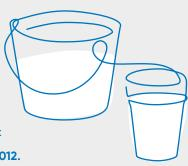


44%

reduction in dairy farm numbers and a

**30**%

reduction in total milk production since the Basin Plan began in 2012.



Farm gate value of

\$**875** million

resulting in

\$1.67 billion of value to the local community.

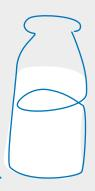


1.66 billion

litres of milk produced, representing

19%

of the total national volume.





**Approximately** 

\$**527** million

has been invested by dairy farm businesses in on-farm infrastructure during the past five years in the Victorian Murray region alone

Much of this farmer investment is to enable **increased feedbase production**, **harvesting**, **storing and** 

Much of this investment is for risk-management measures, helping farms to become more resilient in the face of challenges to productivity.

feeding back to the herd.