ESL milk processing

Hilton Deeth

A Dairy Australia NCDE Webinar, 6 September 2017



What is ESL milk?

- Extended-shelf-life milk: keeps longer than pasteurised milk but not as long as UHT milk
- Can be produced by non-thermal technologies, with or without some thermal treatment, or by thermal treatment alone
- Non-thermal technologies used:
 - Microfiltration widely commercialized
 - Bactofugation has been commercialised, e.g. in South Africa
 - Pulsed electric field (PEF) technology proven effective in research only
- Microfiltration and bactofugation remove bacteria while thermal processing and PEF destroy the bacteria (and leave the dead bacteria in the milk)

About ESL milk

- Must be stored refrigerated
- Should have a similar taste to pasteurised milk
- Mostly packaged under ultra-clean conditions but can be packaged aseptically
- Keeps for 30 days or longer

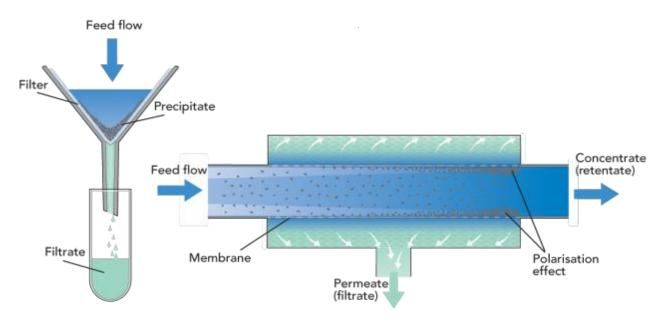
ESL milk by microfiltration



Microfiltration – a membrane filtration technology

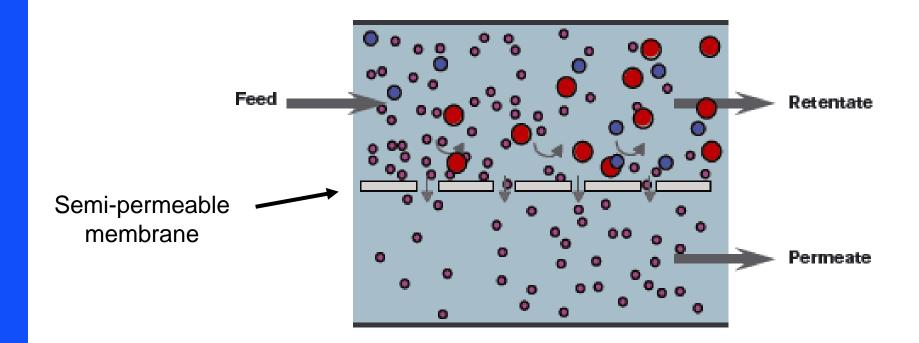
Some points about membrane technologies:

1. They use cross-flow filtration rather than dead-end filtration



The membrane technologies 2

2. They use semi-permeable membranes



The membrane technologies 3

3. Different technologies use membranes with different pore sizes

Membrane technology	Pore size (μm)	Approx MW range of material filtered out (Da)
Microfiltration	0.1-10	>100,000 -3,000,000
Ultrafiltration	0.001- 0.1	10,000-150,000
Nanofiltration	0.0001-0.001	150-20,000
Reverse osmosis	< 0.0001	<300

The membrane technologies 4

4. Different membranes filter out different milk components

<u> </u>			
Membrane	Milk components retained by	Milk components that permeate the	
technology	membrane	membrane	
Microfiltration (MF)	- "Loose" membrane: Bacteria, somatic cells, fat globules	All proteins, lactose, salts, water	
	- "Tight" membrane: casein micelles	All proteins except casein micelles, lactose, salts, water	
Ultrafiltration (UF)	As above plus all proteins, large peptides	Small peptides, lactose, salts, vitamins, amino acids, water	
Nanofiltration (NF)	As above plus lactose, most mineral salts, vitamins, small peptides and amino acids	Some monovalent ions (potassium & sodium), water	
Reverse osmosis (RO)	All particulate matter and solutes	Water only	

Bacteria removal by microfiltration – ESL milk production

Used now in several countries including Australia

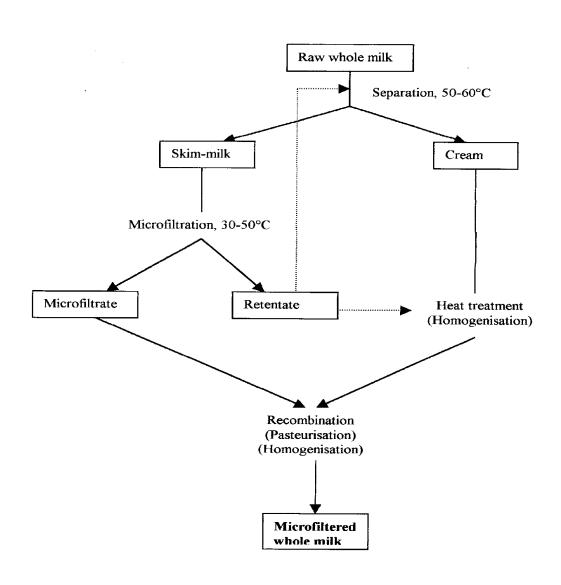


ESL milk production by microfiltration

Steps involved:

- 1. Separation of whole milk to give cream and skim milk
- 2. Microfiltration of skim milk using 0.8-1.4 µm membrane to give permeate (wanted) and retentate (unwanted)
- 3. Homogenisation & heat treatment (typically 125°C for 4-5 s) of cream
- 4. Heated cream and skim milk permeate recombined
- 5. Recombined mixture pasteurised (≥ 72°C for 15 s)
- Resulting ESL milk cooled & packaged under very clean conditions
- 7. ESL milk stored refrigerated

ESL milk by microfiltration (the Bactocatch® process)



Shelf-life of microfiltered ESL milk packaged under ultra-clean conditions

- ≥ 20 days
- can be contaminated after the membrane treatment
- ESL milk spoils due to:
- growth of post-processing contaminants (PPC) and/or
- growth of psychrotrophic bacteria which pass through membrane
 - Microfiltration reduces bacterial count by 4-5 logs similar reduction to pasteurisation but it reduces spores while pasteurisation does not.
- PPC can enter the milk from the filler equipment, air and packaging material
 - steps have to be taken to eliminate contamination sources to achieve long shelf-life

ESL milk by bactofugation



Bactofugation

- Removes bacteria (and somatic cells) by centrifugation
- Referred to as 'bactofugation' because the commercial equipment manufactured by Tetra Pak is marketed under the tradename of *Bactofuge®*
- Uses a centrifugal force of ~9,000 g
- Separation of the bacteria is based on specific gravity (SG)
 - Bacterial spores have SGs of 1.30-1.32 g/mL
 - Vegetative bacterial cells have SGs of 1.07-1.12 g/mL
- milk has an SG of 1.028-1.038 g/ml; therefore difficult to remove vegetative bacterial cells from milk

Bactofugation 2

- Reduces total bacterial count in milk by 1.3 logs or ~95% (less than MF) – more with two centrifuges in series
- Removes >97% of spores; around 2-log reduction
- Without additional heat treatment, bactofugation extends shelf-life of drinking milk by 4-5 days

ESL milk by bactofugation

- ESL milk processing by bactofugation is similar to that by microfiltration
- Cream is first separated from whole milk
 - Cream removal also reduces the viscosity and increases rate of removal of bacteria
 - ~ 30% of the sporeforming bacteria move with the cream phase, hence need to first separate the cream
 - Cream is heat treated as with microfiltration.
- Skim milk is centrifuged and centrifugate (unwanted) continuously removed
- Centrifuged skim milk is recombined with the heated cream
- Recombined milk is heat-treated (at pasteurisation temperatures of higher)
- Packaged and stored refrigerated as per microfiltered ESL milk
- Shelf-life ≥ 20 days, depending on final heat treatment and packaging used

ESL process using bactofugation

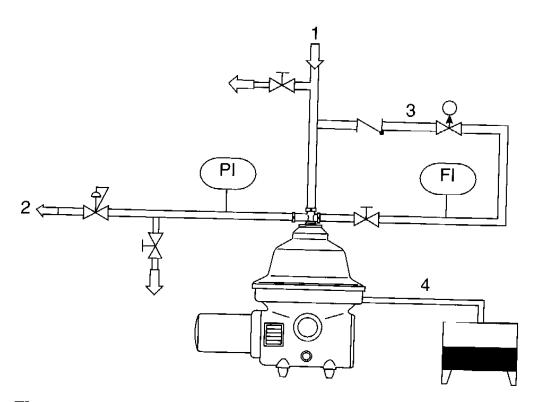


Figure 1 Schematic representation of bacterial clarification of milk by centrifugation with concentrate recyling. 1, Milk feed; 2, bacterially clarified milk, discharge; 3, recycled centrifugate; 4, discontinuously discharged bacterial concentrate. (Courtesy of Westfalia Separators Australia Pty Ltd.)

ESL milk by heat treatment only



ESL milk produced by heat treatment

- Produced in several countries including Australia
- Occupies substantial percentage of milk market in some European countries
- Considerable volumes of ESL milk are exported from Australia



Common heat treatments used for milk

- Thermisation
 - 60-65°C for 5-15 s
- Pasteurisation
 - 72°C for 15 s (minimal conditions)
- ESL (Extended Shelf Life) processing
 - 120-135°C for 1-10 s
- UHT (Ultra High Temperature) processing
 - 138-145°C for 2-10 s
- In-container sterilisation
 - 110-120°C for 10-30 min

Increasing severity

	Pasteurisation	ESL	UHT
Heating conditions	72-82°C for 15-30 s (continuous, HTST)	Commonly 120- 130°C for 2-8 s	Commonly 138-142°C for 2-5 s
Bacteria destroyed	All non-spore- forming pathogens; Most non-spore- forming spoilage bacteria	All non-spore- forming bacteria including thermodurics; Most spores	Almost all bacteria
Bacteria not destroyed	Non-spore-forming thermodurics and spores	Spores with high heat-resistance	Very highly-heat- resistant spores
Shelf life	10-20 days (refrigerated)	30-60 days with ultra-clean packaging (refrigerated)	6-12 months (at room temperature)
Cause of spoilage	Post-processing contaminants (PPC),	PPC and psychrotrophic sporeformers	Rarely bacterial; bitterness, gelation, sedimentation, fat separation

Shelf-life of ESL milk packaged under ultra-clean conditions

- 30-60 days
- can be contaminated after the heat treatment
- ESL milk spoils due to:
- growth of post-processing contaminants and/or
- growth of psychrotrophic spore-forming bacteria
- Post-processing contaminants can enter the milk from the filler equipment, air and packaging material
 - steps have to be taken to eliminate contamination sources, e.g.:
 - sterilisation of filler (e.g., steam, hydrogen peroxide [H₂O₂])
 - sterilisation of packaging material (e.g., H₂O₂₎
 - use of sterile (HEPA-filtered) air in filler

Shelf-life of ESL milk if packaged aseptically

- Shelf-life of up to 90+ days
- Should not be contaminated after the heat treatment
- Spoilage should be due only to growth of psychrotrophic spore-forming bacteria whose spores are not killed by the heat treatment

How important are the heating conditions for the shelf-life of ESL milk

- It doesn't matter much what heating conditions are used if post-processing contamination occurs
 - If PPC is prevented, even milk pasteurised at 72°C for 15 s will last for 40+ days
- So let's now assume no PPC!
- Then bacterial spoilage can only occur by sporeformers whose spores survive the heat treatment AND can grow at refrigeration temperature, i.e., psychrotrophic sporeformers

ESL aim 1: To kill all non-spore-formers & spores of psychrotrophic spore-formers

- Heating at ≥ 120°C kills all vegetative bacteria and most spores;
 main concern are spores of psychrotophic sporeformers
- Several types of sporeformers can be psychrotrophic, i.e, grow at refrigeration temperatures (≤ 7°C)
 - They occur in raw milk in low numbers (< 100/mL)
 - Bacillus cereus, B. circulans, Paenibacillus are the most common
 - B. cereus is the main problem
 - some strains are psychrotrophic
 - some strains are pathogenic
 - spores of some strains are quite heat-resistant
- Hence a major aim for ESL processing is to kill spores of psychrotrophic sporeformers
 - Known to be killed at ~134°C for ~4 s (or equivalent temp-time combos)

Taste of ESL milk

- Taste depends almost entirely on the heat treatment applied
- If produced by heat treatment only, ESL milk has a slight cooked taste but most consumers cannot distinguish it from pasteurised milk
 - Extent of chemical changes (like production of cooked flavour compounds) in milk depends on the heating conditions
 - Cooked flavour compounds are formed from the whey protein βlactoglobulin and also the milk fat globule membrane
 - Extent of denaturation of β -lactoglobulin is a good indicator of cooked flavour production
 - Common ESL processes denature the β-lactoglobulin by 30 -80%; this should be minimised for good flavoured ESL milk
- If produced by a non-thermal process + a heat treatment
 - Taste will be less cooked and denaturation of β-lactoglobulin will be less than in thermally produced ESL milk
 - Only the cream is treated at high temperature cream represents only ~6% of the milk protein

ESL aim 2: To have flavour similar to pasteurised milk

Fact 1: For the same bacterial kill, the higher the temperature the better the flavour (less chemical change)

 For ESL milk (also UHT milk), heating at high temperatures for short time produces a better flavour than heating at lower temperature for a longer time

Fact 2: Heated milk in which the whey protein, β-lactoglobulin is denatured more than ~50% has a noticeable cooked flavour

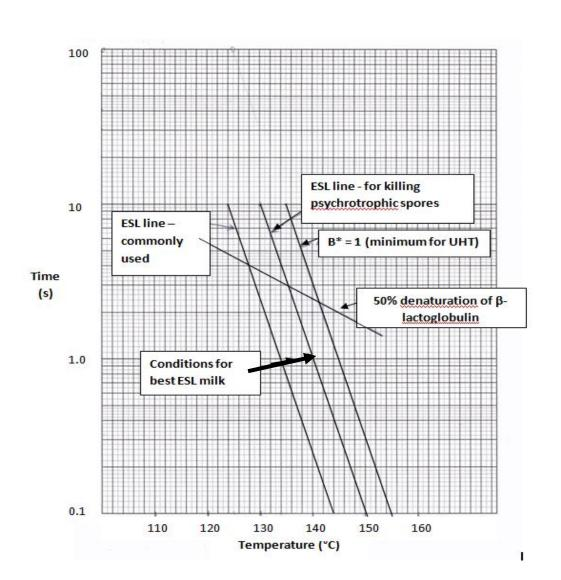
 Therefore the best flavoured ESL milk will be produced at high temperature for a short time to denature the β-lactoglobulin by ≤ 50%

Optimum heating conditions for ESL milk

Requirements:

- 1. To kill spores of psychrotrophic bacteria
 - equivalent conditions to ~134°C for 4 s
- 2. Heating conditions to denature ≤ 50% β-lactoglobulin
- 3. Heating conditions to be sub-UHT conditions
 - the minimum UHT heating conditions kills highly-heat-resistant spores by 9 logs (i.e., to 1/1000,000,000 of the initial count)
 - Known as B^* of 1 (or F_0 of 3)
 - For ESL, recommend B* of \geq 0.3 (F₀ of \geq 1)

Temperature—time combinations for optimum ESL heating



Some ESL temperature-time combinations: Chemical and bacterial effects

Heating conditions (°C/s)	В*	β- Lactoglobulin denaturation (%)
120/9	0.03	61
127/5	0.09	55
134/4	0.32	56
136/2	0.26	44
138/2	0.40	45
140/1	0.32	34
145/0.3	0.32	24

B* too low, β-Lg denat'n too high
Commonly used conditions for ESL
Conditions for killing psychrotrophic spores
Reasonable for ESL
Minimum conditions for ESL in USA
Recommended for ESL by some companies
Excellent for ESL if can be achieved

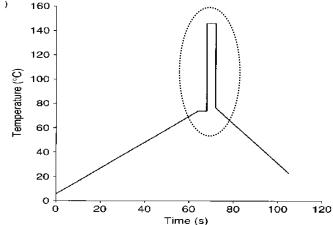
Preferred for ESL milk:

- $B^* \ge \sim 0.3$
- β-Lactoglobulin denaturation (%) ≤ 50%
 - Undenatured β-lactoglobulin (measured) of ≥ ~1600-1800 mg/L

What do we mean by "temperature—time combinations"

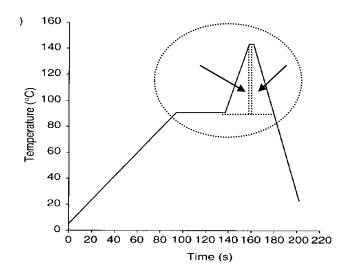
- Refers to the highest temperature reached and the time the milk spends in the holding tube.
- If the heat input in the holding tube accounts for almost all of the heat input, then the temperature—time conditions of the holding tube can be used to estimate it

 This is the case for direct heating plants (steam injection or infusion)

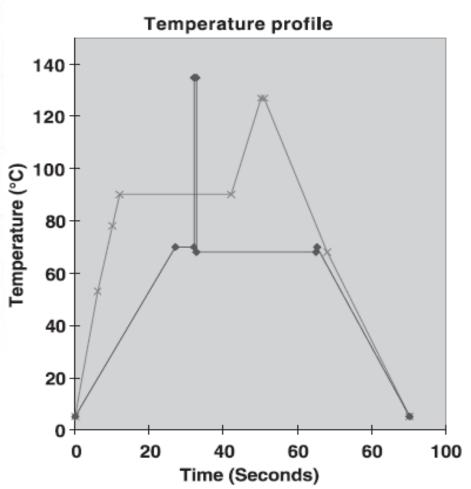


What do we mean by "temperature—time combinations" (cont)

- In many plants, the milk obtains heat before, during and after the holding tube
- This affects both the bacterial kill and the amount of denaturation of β-lactoglobulin
- The case with indirect heating plants (plate or tubular)



Comparison of direct and indirect ESL systems with the same $F_0(0.22)$



Direct: 135°C for 0.5 s Indirect: 127°C for 1 s

Summing up – ESL milk produced by heating alone

Optimum conditions to produce ESL milk with a long shelf-life and with good flavour


- Use direct heating at ~134-145°C for 4-0.3 s
- And package aseptically

Historical and practical considerations

- Less severe heating conditions, e.g., 125-130°C for 8-2 s with ultraclean packaging has been, and is being, used successfully by many companies throughout the world, but occasional failures due to PPC do occur
- In some countries, heating at ≥ 135°C is defined as UHT heating and may not be accepted for ESL processing. Hence very high temperatures for a short time may not be an option

A commercial

All this and much more can be found in this recently released book



Thank you for your attention ©